

## CHANDIGARH HOUSING BOARD

#### Notes

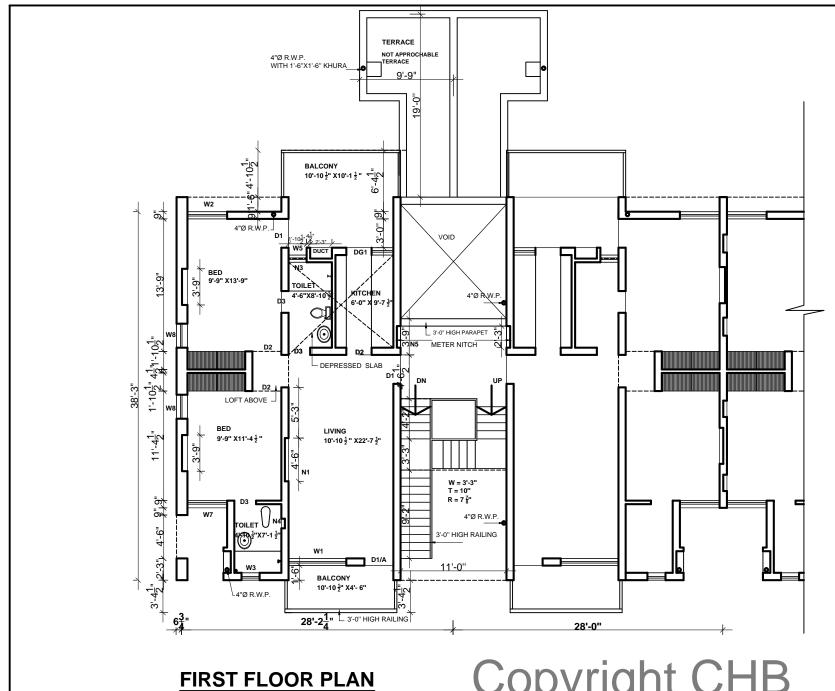
- THIS DRAWING IS THE PROPERTY OF THE CHB,CHD, AND MUST NOT BE COPIED, ALTERED OR TRACED IN WHOLE OR IN PART WITHOUT THE PERMISSION OF THE BOARD IN WRITING.
- O RAIN WATER PIPE, SOIL PIPE, VENTILATING PIPE OR ANY OTHER
  MBING WORK SHALL BE EXPOSED TO VIEW ON ANY FACE OF THE BUILDING.
- 8). NO APPLIED DECORATION OF ANY SORT LIKE THE CROSS, SWASTIKA ETC. SHALL BE PERMITTED ON THE EXTERNAL FACE OF THE BUILDING OR ON THE
- 4). THE COST OF COMMON WALLS SHALL BE SHARED PROPORTIONATELY E THE RESPECTIVE ALLOTTEES
- 5). NO ADVERTISEMENT IN WHAT SO EVER FORM, KIND OR MANNER, WHETHER THE NAME OF THE PERSON OR A FIRM SHALL BE PERMITTED ON THE FACE OF THE BUILDING OR ON OR ALONG THE BOUNDARY WALL EXCEPT THE NUMBER OF THE PREMESIS DISPLAYED IN PAINTED NUMERALS ON SPACE ASSIGNED FOR THE PHEMPOSS
- ). FOR ANY OTHER DETAIL / NOTES REF. DRG. NO. 9 JOB NO. 98
- 7). ADDITIONAL CONSTRUCTION HAS BEEN SHOWN HAS HATCHED

### Joinery for future construction

Type	Size	Cill
D1	3'-0" X 6'-9"	-
D3	2'-3" X 6'-9"	-
W2	4'-1 ½ " X 4'-0"	2'-9"
W8	2'- 6" X 4'- 6"	2'-3"
W9	1'-10½"X 2'-3"	4'-6"

Architect. CHB.	Asstt. Arch	nitect.
SCALE:	DATE :	
(Vijay Guleria) DRAWN BY	00	35
CHECKED BY	<b>98</b> JOB NO.	DRG. NO.

STANDARD DESIGN OF NEED BASED CHANGES FOR H.I.G. LOWER FLATS SECTOR 38 - A & 47 - C CHANDIGARH GROUND FLOOR PLAN



## CHANDIGARH HOUSING **BOARD**

- ). THIS DRAWING IS THE PROPERTY OF THE CHB,CHD. AND MUST NOT BE OPIED, ALTERED OR TRACED IN WHOLE OR IN PART WITHOUT THE PERMISS OF THE BOARD IN WRITING.

- ). FOR ANY OTHER DETAIL / NOTES REF. DRG. NO. 10 JOB NO. 98
- . ADDITIONAL CONSTRUCTION HAS BEEN SHOWN HAS HATCHED

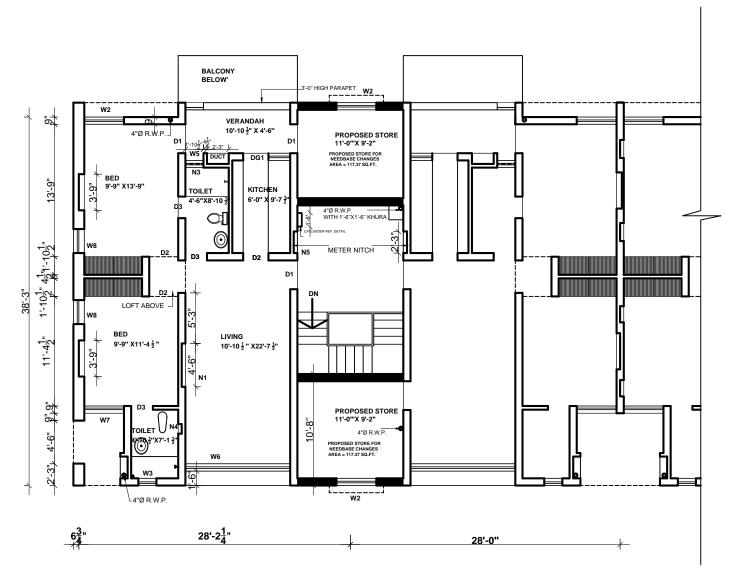
#### Joinery for future construction

Туре	Size	Cill
D1 D3 W2 W8 W9	3'-0" X 6'-9" 2'-3" X 6'-9" 4'-1 ½" X 4'-0" 2'-6" X 4'-6" 1'-10½" X 2'-3"	- - 2'-9" 2'-3" 4'-6"
		I

Architect. CHB.	Asstt. Arch	Asstt. Architect.	
SCALE:	DATE :		
(Vijay Guleria) DRAWN BY		27	
CHECKED BY	98 JOB NO.	37 DRG. NO	

STANDARD DESIGN OF NEED BASED CHANGES FOR H.I.G. LOWER FLATS SECTOR 38-A, 45-B, 47-C & 41-D CHANDIGARH FIRST FLOOR PLAN

Copyright CHB



**SECOND FLOOR PLAN** 

Copyright CHB

## CHANDIGARH HOUSING BOARD

#### Notes

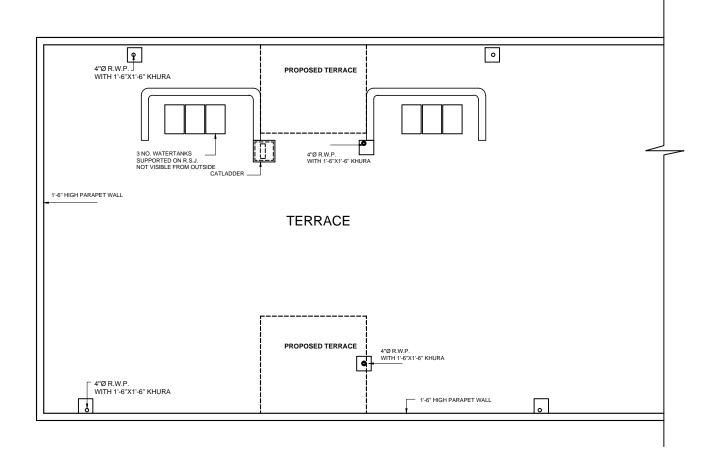
- THIS DRAWING IS THE PROPERTY OF THE CHB,CHD, AND MUST NOT BE COPIED, ALTERED OR TRACED IN WHOLE OR IN PART WITHOUT THE PERMISSION OF THE BOARD IN WRITING.
- MBING WORK SHALL BE EXPOSED TO VIEW ON ANY FACE OF THE BUILDING.
- i). NO APPLIED DECORATION OF ANY SORT LIKE THE CROSS, SWASTIKA ETC. SHALL BE PERMITTED ON THE EXTERNAL FACE OF THE BUILDING OR ON THE
- THE COST OF COMMON WALLS SHALL BE SHARED PROPORTIONATELY BY
- (5). NO ADVERTISEMENT IN WHAT-SO-EVER FORM KIND OR MANNER WHETHER THE NAME OF THE PERSON OR A FIRM SHALL BE PERMITTED ON THE FACE OF THE BUILDING OR ON OR ALLONG THE BOUNDARY WALL EXCEPT THE NUMBER OF THE PREMESIS DISPLAYED IN PAINTED NUMERALS ON SPACE ASSIGNED FO THE PURPOSE.
- 6). FOR ANY OTHER DETAIL / NOTES REF. DRG. NO. 11 JOB NO. 98
- 7). ADDITIONAL CONSTRUCTION HAS BEEN SHOWN HAS HATCHED

#### Joinery for future construction

Туре	Size	Cill
D1	3'-0'' X 6'-9''	-
D3	2'-3" X 6'-9"	-
W2	4'-1 ½ " X 4'-0"	2'-9"
W8	2'- 6'' X 4'- 6''	2'-3"
W9	1'-10½"X 2'-3''	4'-6"
ı		
i '	ı	ı

Architect. CHB.	Asstt. Archi	itect.
SCALE:	DATE :	
(Vijay Guleria) DRAWN BY	00	38
CHECKED BY	98 JOB NO.	DRG. NO.

STANDARD DESIGN OF NEED BASED CHANGES FOR H.I.G. LOWER FLATS SECTOR 38-A, 45-B, 47-C & 41- D CHANDIGARH SECOND FLOOR PLAN



## **TERRACE FLOOR PLAN**

# Copyright CHB

## CHANDIGARH HOUSING BOARD

#### Notes

- 1). THIS DRAWING IS THE PROPERTY OF THE CHB,CHD. AND MUST NOT BE COPIED, ALTERED OR TRACED IN WHOLE OR IN PART WITHOUT THE PERMISSION OF THE BOARD IN WRITING.
- ). NO RAIN WATER PIPE, SOIL PIPE, VENTILATING PIPE OR ANY OTHER LUMBING WORK SHALL BE EXPOSED TO VIEW ON ANY FACE OF THE BUILDIN
- I). NO APPLIED DECORATION OF ANY SORT LIKE THE CROSS, SWASTIKA ETC. SHALL BE PERMITTED ON THE EXTERNAL FACE OF THE BUILDING OR ON THE
- 4). THE COST OF COMMON WALLS SHALL BE SHARED PROPORTIONATELY E THE RESPECTIVE ALLOTTEES
- 5). NO ADVERTISEMENT IN WHAT-SO-EVER FORM KIND OR MANNER, WHETHER THE NAME OF THE PERSON OR A FIRM SHALL BE PERMITTED ON THE PACE OF THE BUILDING OR ON OR ALONG THE BOUNDARY WALL EXCEPT THE NUMBER OF THE PREMESIS DISPLAYED IN PAINTED NUMERALS ON SPACE ASSIGNED FOR THE PURPOSES.
- 3). FOR ANY OTHER DETAIL / NOTES REF. DRG. NO. 12 JOB NO. 98
- 7). ADDITIONAL CONSTRUCTION HAS BEEN SHOWN HAS HATCHED

#### Joinery for future construction

00111013	contary for fatare contactaction		
Type	Size	Cill	
D1	3'-0" X 6'-9"		
D3	2'-3" X 6'-9"	-	
W2	4'-1 ½ " X 4'-0"	2'-9"	
W8	2'- 6" X 4'- 6"	2'-3"	
W9	1'-10½"X 2'-3"	4'-6"	

Architect. CHB.	Asstt. Arch	Asstt. Architect.	
SCALE:	DATE :		
(Vijay Guleria) DRAWN BY		39	
CHECKED BY	98 JOB NO.	DRG. NO	

STANDARD DESIGN OF NEED BASED CHANGES FOR H.I.G. LOWER FLATS SECTOR 38-A, 45-B, 47-C & 41- D CHANDIGARH TERRACE FLOOR PLAN